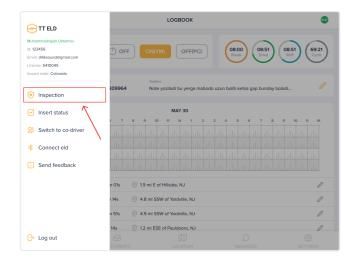
ATTENTION!

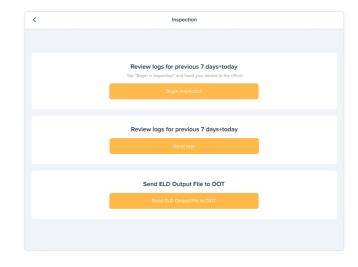
For legal and safety purposes, please refrain from calling your office, customer support line, or safety personnel while driving.

DOT INSPECTION

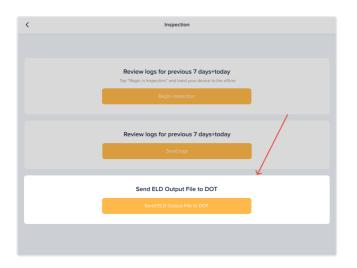
Follow the given guidelines to send your records to DOT



1. Tap "Menu" icon on the top left corner and select "INSPECTION"



2. In the pop-up menu, select "Send ELD Output File to DOT" in order to send your electronic logbook's data to DOT



Output file com BIU 🙆 🖉 5 0 0 5 t 4 r 6 V ⁷ u 8 i ŵ e 0 q p å f a S ď ĥ g k ! ? Z Ċ V b n х m .2123 .0

Send ELD Output File To DOT

3. Tap "Send ELD Output File to DOT"

4. Write your comment and tap "Send" Button

For any question, please call us at (833) 888 8353 - TT ELD or send an email to support@tteld.com

<

FMCSA required: keep this card in your vehicle at all times